JANUARY, 2012





January Gathering

Another great rollup of 30 members after the holiday break. Its great to see so many enthusiastic woodturners. Thanks to Terry and Janet Duffy for doing the cooking and Les Dunn for the clearing up.

Roger and others have been busy uncluttering the tool area with modified shelves giving more accessibility to the tools and woodturning equipment.

All going well we will have our new chairs, purchased with the Veolia grant.

Demonstrators

John Crisp - Rolling Pin construction techniques

John showed us his version of rolling pin and a method of making moveable handles without a central spindle. Like a true toolmaker he also showed us the aides he made to facilitate the construction. Johns expertise in metal work certainly made the job easier.

Thanks for a very informative and easy to understand demonstration.



Could all members check the duty roster for the Saturday cooking and washup. If you are listed and can't make it then please arrange a replacement. The sharing of the load will allow all members to participate to a higher degree and so lesson the load on the few.



PRESIDENTS REPORT

It was good to see so many members at the meeting after our Christmas break.

Bill Shean has left hospital and is convalescing at home. He is still having tests and awaiting the results.

The dates for Moss Vale Show are 16, 17 and 18 March. We will need stock for the stand for both display and sale. We also need helpers to set up on Thursday 15, and to man the stand over the three days of the show. Fred Robjent is the co-ordinator this year, so please see him and put your name on the roster lists at the back of the hall.

The Sydney Timber and Working With Wood Show dates have been changed yet again. They are now 27, 28 and 29 July, 2012. The venue has been moved to Homebush. As this is our meeting week-end we will have our meeting as usual on the Saturday, and the bus will go to the show on Sunday if enough people want to go. Peter Herbert has kindly sent us Imperial and Metric Conversion Tables for woodturners. A few copies are available.

The new First Aid Kit is now installed near the kitchen door in the hall. The chairs are on order. These items are being purchased with the grant money we received from Veolia Trust.

Sturt School for Wood is holding a Tools and Techniques Weekend on 18 and 19 February. Admission and parking is free and you have the opportunity to try and buy a variety of brands of tools. There will also be demonstrations by the teachers from Sturt. 10.00am to 4.00pm, at Sturt Craft Centre, Cnr Range Rd and Waverley Pde, Mittagong.

Keep those chips flying, John.

AWARD RESULTS FOR SATURDAY 26 NOVEMBER 2011 EXCELLENCE AWARD Peter Herbert (bowl with shell insert) Bob Miller (stool) Mike Darlow (salt and pepper shakers) Graeme Webb (tapered vessel in Redwood) JOHN PAGE PRESIDENTS CHALLENGE: CHRISTMAS DECORATIONS Terry Duffy, John Wisby, 1 vote each Bill Bailey 2 votes Ken Sullivan 3 votes Roger Wilson 5 votes

NEXT MEETING KITCHEN ROSTER

COOKING P.Gerlach, B.Grant

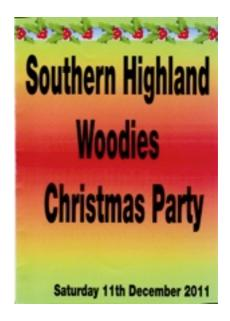
CLEANUP D.Greenhalgh, A.Haeusler. If your unable to do it, please find a replacement

TREASURERS REPORT

Our balance for 31 January was \$4,571.89 after paying out \$966 from the Mulwarree Trust Grant for stackable chairs and the first aid kit. Receipts for January were \$507 and payments were \$1,382.72 (including the above payment from the grant funds)

The membership fee and levy will remain at \$50 per member for 2012. Payments may be made from now and hopefully well before the end of June.

The full report is on the notice board for those who wish to examine it further.



Ian Pye Treasurer



John Wisby and Bob Miller. I wonder why they are looking so guilty??

The Christmas Party at Mittagong RSL was attended by about 40 members, spouses and guests. As usual the RSL did a great job of feeding the hungry hordes. I'm sure all members had a great time. It was great to see our members from Cootamundra, Tea Gardens and Spence make the effort to travel so far. Thanks to John Powell for doing the organizing

ATTENTION ALL MEMBERS

The club has been missing a 1 1/4 inch round nose scraper for about 4 months.

While we don't think anyone would steal a tool from the club, there is every chance that the tool has been inadvertently put in someone's toolbox when cleaning up after a day's turning.

The missing tool has a long handle with red paint on the extremity. Even if you don't think you have this tool could you all please look in your toolboxes for this scraper?

Show and Tell

A **maximum of 1 per member**, may be submitted for the presidents award section and any number for the Excellence Award section of Show and Tell

Presidents Challenge Tasks 2012

Feb: Clock Mar: Pen Apr: Inside Out turning May: Candle Stick - made to measure June: Gavel July: Vase Aug: Salt and Pepper shaker/grinder Sep: Decorated Turning - carved, burnt, textured Oct: Bowl or platter of 2 timbers Nov: Your Choice

Note: These are the theme subjects for the Presidents Challenge Award in the Show and Tell segment of each meeting. Note that the order may change as demonstrators are finalised.

Useful Websites

Clock

http://aroundthewoods.com/clock1.shtml

http://www.teknatool.com/projects/NOVA%20Toolbox_Project%20DeskTop%20Clock.pdf

http://bobhamswwing.com/Articles/Clocks/Segmented%2 0Clocks.htm

http://www.turningtools.co.uk/projects/clocks/clocknotes.ht ml

http://www.youtube.com/watch?v=LI9w2VQhDkg

http://www.squidoo.com/HowToMakeAWoodenGearClock

Calendar

Febuary 25th, 2012 Max Donato - Designing and making small boats

March 24th, 2012 Terry Duffy - Inside out turning

April 28th, 2012 Darrell Smith

May 26th, 2012 Ron South and Mick Hurley - Safety Day

June 23rd, 2012 Andrew Gittoes - Turning Green Timber and how to remove chuck marks etc.

July - November Still to be confirmed

Club Clobber

Polo Shirt \$35.00

Jacket \$55.00

Drill Shirt \$55.00

Baseball Cap \$18.00

This price includes the embroidered logo and a name.

See Mick Hurley

Contributors

DESMOND KENNARD &

REES BUNKER Editor

Book review

Photography

BOB MILLER



John Harris Rolling Pin & Stand Huon Pine & Rosewood



Rees Bunker Salt Bowl Eucalypt sp



Bob Miller Bowl Casuarina



Ian Pye Table Lamp Camphor Laurel



Peter Jackson 2 Rolling Pins Radiata Pine



Alex Walker Truck Painted Pine



John Wisby Rolling Pin Pine & 100yo Oregon




Alex Walker Shallow Bowl Kauri & Leylandii

Alex Walker Fountain Pen Silky Oak



Peter Jackson Rolling Pin Merbau





John Wisby Ring Holder Radiata Pine & ?

JANUARY, 2012



Terry Duffy Rolling Pin Laminated Various



Terry Duffy Rolling Pin Plywood Pin



John Crisp Rolling Pin Pencil Cedar & Coachwood



Ian Pye Rolling Pin



Jim Powell Rolling Pin



Bob Miller Rolling Pin Rosewood & Pennsylvania Ash



Keith McCutcheon Bowl Blackwood



John Harris Earring Stand Rosewood



John Harris Lidded Bowl Red Cedar



Ken Sullivan Rolling Pin Huon Pine



Keith McCutcheon Vase Blackwood

JANUARY, 2012



John Harris Lidded Box Rimu



John Harris Vase Photinia



John Harris Earring Stand Brazilian Mahogany & ??



John Harris Lidded Box Red Cedar



Bill Bailey Rolling Pin, Pine



Ron South Rolling Pin Radiata Pine & ??



Graeme Webb Rolling Pin Oregan



Bill Dinning Victorian Sewing Box Recycled Red Cedar



John Harris Painted Vases Photinia



LIBRARY

TURNED BOWL DESIGN - RICHARD RAFFAN 1987

LIBRARY CATALOGUE BOOK 70


Our newest addition to the library, this book goes through the process of bowl design. It covers all topics in producing a bowl, from selecting the wood, through drying and then turning.


The emphasis though, is on design form, developing profiles, green turning and finally surface decoration.

As the author states, "Everyone loves a spectacular bowl turned from beautifully coloured, richly figured wood. But the sad fact is that colour and figure always fade." "These characteristics will never outlast the shape."

The book also provides us with some basic principals to follow, as well as quite a number of template shapes that can be used.

I found it to be an easy read with some great practical ideas that I can put into practice.





As usual Mike has produced a book that is thorough, easily understood and provides great practical guidance if you wish to turn a chess set.

The book starts with a history of chess and goes through many designs. He even produces some scale drawings that you can use to make templates for turning. The book is easy to read and is a great resource.

Well worth the read.

Club Shirts, Jumpers, Jackets

See Mick Hurley. You can have logo made which you sew onto your own shirt, or he can organize a shirt or jacket or jumper. Pay when ordering.



LIBRARY

Books, DVDs, Magazines. Great resources for advanced and beginner alike.

A small fee for a months reading or viewing. See any Committee member if you wish to borrow.

Southern Highlands Woodies Group Inc. PO BOX 336 Mittagong NSW 2575 Mobile Number (when Charlton Hall is in use) 0406 951 145	
Club House Location Charlton Hall Harbison Care 2 Charlotte Street Burradoo	
Web Site Sydneywoodturners.com.au Go to the Southern Highlands link to find all Woodchips publi- cations	
Meetings 4th Saturday monthly 10am to 4:30pm	
Turning at the Club House Every Tuesday and Friday 8:30am to 12:30pm and Saturday 12:30pm to 5:00pm Except 4th Saturday	
Executive (meets 4th Friday monthly)President:John Powell48 712 714Vice Pres:Roger Wilson48 623 175Secretary:Les Dunn48 611 754Treasurer:Ian Pye48 623 750Guild Rep:Graeme Webb48 721 231Editor:Rees Bunker48 772 348Club Gear:Mick Hurley48 722 495Equipment:John Crisp48 839 596	

CLUB MOBILE PHONE

We have bought a Nokia pre paid phone so that emergency calls can be made and incoming calls can be received. It provides a number for members, relatives, etc. to ring when Charlton Hall is being used. If you need to ring SHW the number

> is 0406 951 145

Just for Laughs

An old Italian gentleman lived alone. He wanted to plant his annual tomato garden, but it was very difficult work, as the ground was hard. His only son, Vincent, who used to help him, was in prison. The old man wrote a letter to his son and described his predicament:

Dear Vincent,

I am feeling pretty sad because it looks like I won't be able to plant my tomato garden this year. I'm just getting too old to be digging up a garden plot. I know if you were here my troubles would be over. I know you would be happy to dig the plot for me, like in the old days. Love,

Papa

A few days later he received a letter from his son.

Dear Papa, Don't dig up that garden. That's where the bodies are buried. Love, Vinnie

At 4 a.m. the next morning, the police arrived and dug up the entire area without finding any bodies. They apologized to the old man and left.

That same day the old man received another letter from his son.

Dear Papa, Go ahead and plant the tomatoes now. That's the best I could do under the circumstances. Love you, Vinnie

Little Tony was 9 years old and was staying with his grandmother for a few days. He'd been playing outside with the other kids for a while when he came into the house and asked her, 'Grandma, what's that called when two people sleep in the same room and one is on top of the other?'

She was a little taken aback, but she decided to tell him the truth. 'It's called sexual intercourse, darling.'

Little Tony said, 'Oh, OK,' and went back outside to play with the other kids.

A few minutes later he came back in and said angrily, 'Grandma, it isn't called sexual intercourse. It's called Bunk Beds. And Jimmy 's mum wants to talk to you.'